

# Pin presenter webcams on the video bridge

---

By default, voice-activated camera switching is turned on and controls who is on stage.

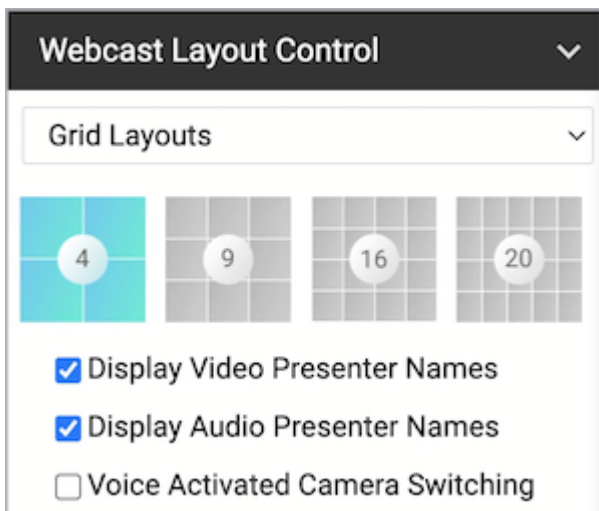
If you'd like to choose which presenter webcams are on stage, turn off voice-activated camera switching and pin presenters to the video bridge. In Filmstrip layouts, you can also select the presenters to highlight above the filmstrip. To learn more, see [About presenter webcam layouts](#).

**Note:** Only moderators can pin presenter webcams. To allow a presenter to pin webcams, promote them to the Presenter role.

Jump to: [Pin presenters \(single speaker and grid\)](#) | [Pin presenters and set the order \(filmstrip\)](#)









## To pin a presenter's webcam (single speaker and grid layouts):

1. In the Live Studio, under the presenter list, click **Webcast Layout Control**.
2. Clear the check box next to **Voice Activated Camera Switching**.



3. In the presenter list, click the **Pin** button next to each presenter you want to display on stage. You can pin up to the total number of spots in the selected layout.

Select up to 4 Video Participant(s)

	<b>Abigail Gomez</b> Presenter	
	<b>Damien Jones</b> Guest	
	<b>Pratap Joshi</b> Guest	
	<b>Cody Price</b> Guest	

In the Single Speaker layout, a star next to a pinned presenter's name indicates they are highlighted on stage.

- When finished, click **Apply**.

The video bridge updates and shows the presenters you pinned.

### To pin presenters and set the order (filmstrip):

- In the Live Studio, under the presenter list, click **Webcast Layout Control**.
- Clear the check box next to **Voice Activated Camera Switching**.

WebcastLayoutControl-Filmstrip-8Webcams+VoiceActivatedOff.png

Image not found or type unknown

- In the presenter list, click the **Pin** button next to each presenter *in the order you want to display* them on stage. You can pin up to the total number of spots in the selected layout.

In the presenter list, pins are numbered to let you know the order the presenter webcams will be displayed. The yellow star next to pin 1 (and pin 2) indicates those presenters are highlighted in the large frames.

WebcastLayoutControl-Filmstrip-3Pinned.png

Image not found or type unknown

4. To highlight a presenter in a large frame above the filmstrip, click the **Up** arrow button next to their name.
5. When finished, click **Apply**.

---

Revision #4

Created 3 May 2022 21:46:50

Updated 6 September 2022 18:01:40